## **Experiment Guide**

## michael.nicolls@sri.com anja.stromme@sri.com

## Experiment Design and Analysis Exercise

- We have 4 timeslots 2 hours each at the PFISR in Alaska.
- You have been divided in 4 groups of 6-8 people

Each group should :

- Discuss and decide on a science topic you want to study with PFISR within the limitations of experiment design for the school.
- Decide what mode and beam positions to run to accomplish your science goals.
- Write a request for radar time and send it to Anja and me.
- Get the request approved by one of the advisors.
- Submit the mode to the PFISR system, and wait for it to run...

We will also have pre-run "backup" datasets available for additional fun (see handout).

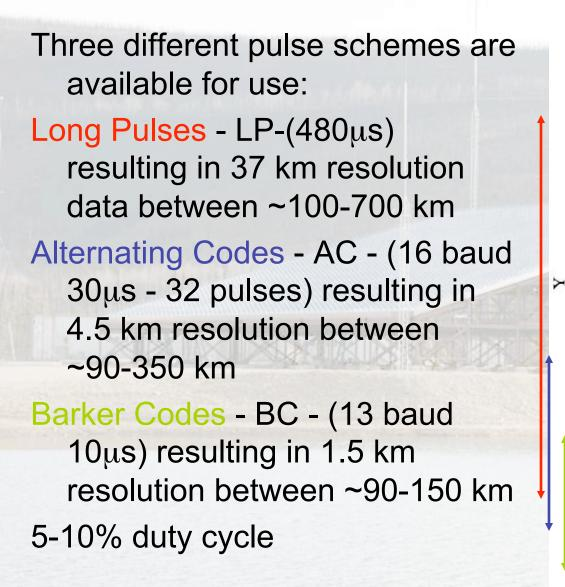
## Possible Things To Do

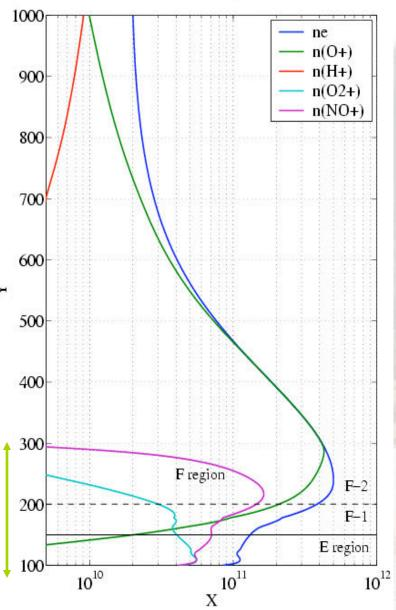
- Raw Voltage Level
  - Understand how we obtain basic products from raw voltage level data
- Lag Profile Level
  - Understand how we obtain basic products and IS parameters from lag profile measurements
- Processed Level ISR Imaging
  - Understand the science that can be done with multi-beam distributed measurements with AMISR
- Processed Level Derivables / Electrodynamics
  - Understand the science that can be done with E and F region distributed IS measurements with AMISR

#### PFISR Operations Schedule for July

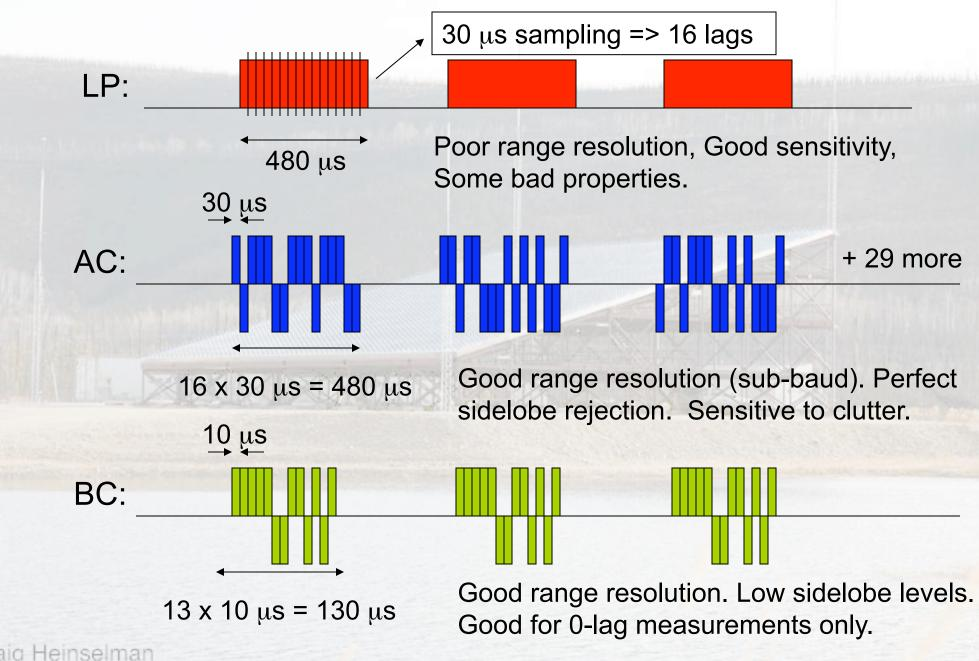
	LDT	16-17	17-18	18-19	19-20	20-21	21-22	22-23	23-24	00-01	01-02	02-03	03-04	04-05	05-06	06-07	07-08	08-09	09-10	10-11	11-12	12-13	13-14	14-15	15-16
	UT	00-01	01-02	02-03	03-04	04-05	05-06	06-07	07-08	08-09	09-10	10-11	11-12	12-13	13-14	14-15	15-16	16-17	17-18	18-19	19-20	20-21	21-22	22-23	23-24
Th	1-Jul																						cusp	runs	
Fr	2-Jul																								
S-a	3-Jul																								
Su	4-Jul																								
Мо	5-Jul																								
Tu	6-Jul										Diego	-meter	or inter	ferom	etry										
We	7-Jul																								
Th	8-Jul																								
Fr	9-Jul																								
S-a	10-Jul												tenand	e											
Su	11-Jul												rades												
Мо	12-Jul											&													
Tu	13-Jul											calibr	ation												
	14-Jul																								
We																									
Th	15-Jul																								
Th Fr	15-Jul 16-Jul																								
Th Fr Sa	15-Jul 16-Jul 17-Jul																								
Th Fr Sa Su	15-Jul 16-Jul 17-Jul 18-Jul																								
Th Fr Sa Su Mo	15-Jul 16-Jul 17-Jul 18-Jul 19-Jul																				Rozu	AGW		D	
Th Fr Sa Su Mo Tu	15-Jul 16-Jul 17-Jul 18-Jul 19-Jul 20-Jul	Bazy	AGW		Cot	an l		Cobe									[				Rezy	AGW-	HAAR	P	
Th Fr Sa Su Mo Tu We	15-Jul 16-Jul 17-Jul 18-Jul 19-Jul 20-Jul 21-Jul	Rezy	AGW		Cot	nen Coher		Cohe	n j		Them													IP	
Th Fr Sa Su Mo Tu We Th	15-Jul 16-Jul 17-Jul 18-Jul 19-Jul 20-Jul 21-Jul 22-Jul	Rezy	AGW			Coher	7	Cohe	en j		Them	is										AGW-		P	
Th Fr Sa Su Mo Tu We Th Fr	15-Jul 16-Jul 17-Jul 18-Jul 19-Jul 20-Jul 21-Jul 22-Jul 23-Jul	Rezy	AGW				1	Cohe	n j															۱P	
Th Fr Sa Su Mo Tu We Th Fr Sa	15-Jul 16-Jul 17-Jul 18-Jul 19-Jul 20-Jul 21-Jul 22-Jul 23-Jul 24-Jul	Rezy	AGW			Coher	1	Cohe	n j			PMSE												P	
Th Fr Sa Su Mo Tu We Th Fr Sa Su	15-Jul 16-Jul 17-Jul 18-Jul 19-Jul 20-Jul 21-Jul 22-Jul 23-Jul 24-Jul 25-Jul	Rezy	AGW			Coher	<b>1</b>	Cohe	n _			PMSE MSW	inds											(P	
Th Fr Sa Su Mo Tu We Th Fr Sa Su Mo	15-Jul 16-Jul 17-Jul 18-Jul 19-Jul 20-Jul 21-Jul 22-Jul 23-Jul 24-Jul 25-Jul 26-Jul	Rezy	AGW			Coher	7	Cohe	n j			PMSE	inds							Larse		Cohen			nt01
Th Fr Sa Su Mo Tu Sa Su Mo Tu	15-Jul 16-Jul 17-Jul 18-Jul 19-Jul 20-Jul 21-Jul 22-Jul 23-Jul 24-Jul 25-Jul 26-Jul 27-Jul			studer		Cohen		Cohe	n			PMSE MSW	inds							Larse		Cohen		stude	nt01
Th Fr Sa Su Mo Tu We Sa Su Su No Tu We	15-Jul 16-Jul 17-Jul 18-Jul 19-Jul 20-Jul 21-Jul 22-Jul 23-Jul 24-Jul 25-Jul 26-Jul			studer		Coher		Cohe	<b>n</b>			PMSE MSW	inds							Larse		Cohen		stude	nt01
Th Fr Sa Su Mo Tu Sa Su Mo Tu	15-Jul 16-Jul 17-Jul 18-Jul 19-Jul 20-Jul 21-Jul 22-Jul 23-Jul 24-Jul 25-Jul 26-Jul 27-Jul 28-Jul			studer		Cohen		Cohe	in			PMSE MSW	inds							Larse		Cohen	CL	stude	nt01
Th Fr Sa Su Mo Tu Sa Su Mo Tu We Th	15-Jul 16-Jul 17-Jul 18-Jul 19-Jul 20-Jul 21-Jul 22-Jul 23-Jul 24-Jul 25-Jul 26-Jul 27-Jul 28-Jul 29-Jul			studer		Cohen		Cohe	in			PMSE MSW	inds							Larse		Cohen	CL	stude	nt01
Th Fr Sa Su Mo Tu We Th Fr Sa Su Mo Tu We Th	15-Jul 16-Jul 17-Jul 18-Jul 19-Jul 20-Jul 21-Jul 22-Jul 23-Jul 24-Jul 25-Jul 26-Jul 27-Jul 28-Jul 29-Jul 30-Jul	studer	nt02		nt03	Coher ohen	nt04			08-09		PMSE MSWi thin la	inds iyers	12-13	13-14	14-15	15-16	16-17			n-turbu	Lience		stude	

#### **Experiment specifics:**

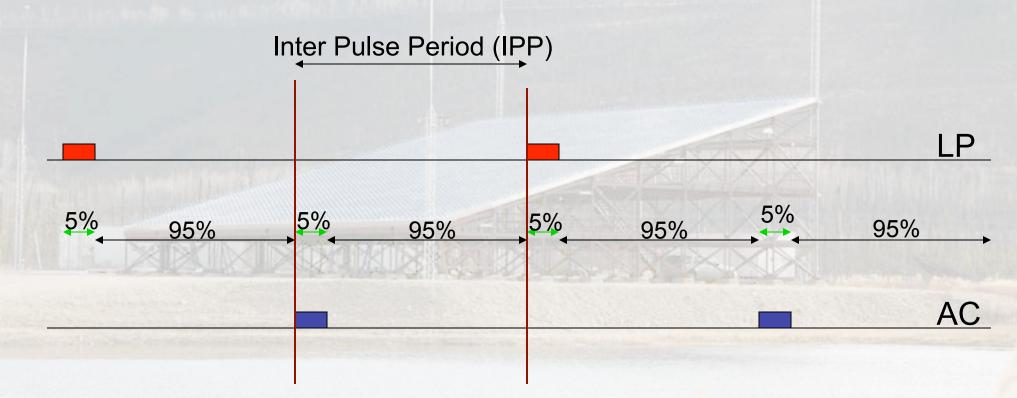




## Cartoon of Pulses



## What 5% duty cycle means...



In the 95% of "non-transmitting" we do sample the signal, noise and calibration.

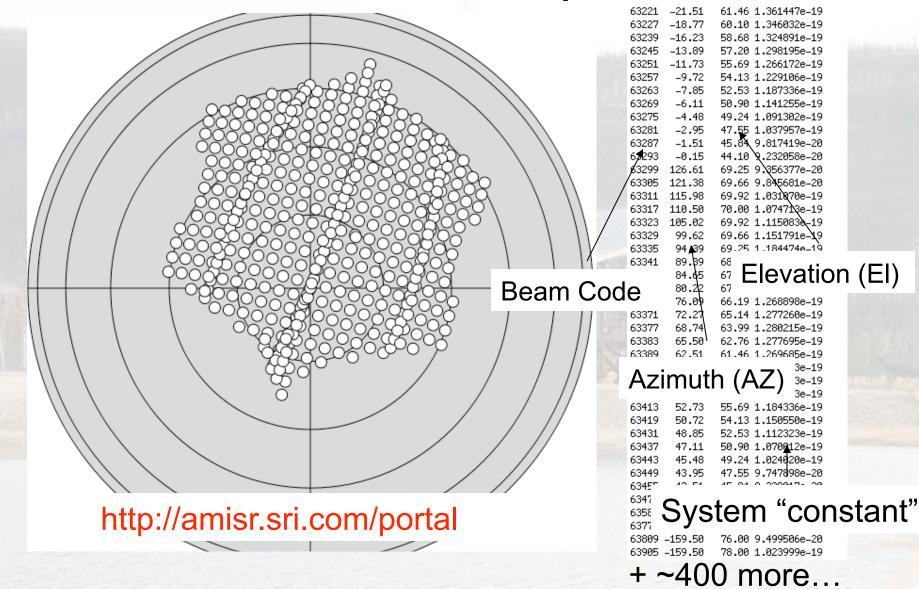
#### What can/should you "design" today?

- Decide on a scientific or experimental goal
  - What do you want to investigate? How will you accomplish this?
- Design an experiment that is consistent with the goals
- Choose a combination of pulse schemes (or single pulse scheme): BC, LP, and AC
- Choose your beam positions (out of ~475 possible)

The most important thing for you is identify an interesting science case AND find the experiment setup most suitable to study it!
You will have both the real-time and any processed datasets to achieve these goals.

You need to justify your use of pulse schemes and your choice of beam positions!

### Available beam positions



# Examples of previous PFISR experiments

#### Example....

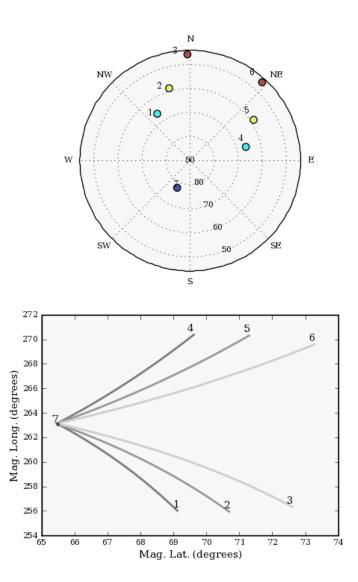
Dear Craig and Mary,

- I just got off the phone with Person1, and he seemed to think the best way for me to initiate an experiment with the PFISR is with a direct request. So here goes ...
- We request PFISR time for observations to be made in concert with our coherent scatter radar in Anchorage in support of our ongoing CEDAR project. The local time of the observations should be from 2100-0400. The period of the experiments should be for 7-10 days, preferably in January before the start of classes here (Jan 21). Failing that, we would request observations during the moon-down period in February.
- The mode I'm requesting is one involving combined coded double pulses for high-res F region drifts interleaved with combined long and alternating coded pulses for E region temperatures. It is sufficient to store lagged products with a time resolution of a few seconds. The scientific objective here is to compare coherent scatter spectra with incoherent scatter-derived parameters (E-fields, drifts) in a common volume to better understand Farley Buneman waves and turbulence.
- Rick and Russell would also like to run an experiment with support from the coherent scatter radar. Rather than interleaving their PFISR pulses with ours, which would cost us both in terms of statistics, or alternating days, which could well cause one of us to come home empty handed, I propose alternating their PFISR mode with ours on a regular basis say in half-hour intervals. This way, we could both get what we want from a single substorm event, which is all we're really likely to get in a week of observations. The request isn't intended to make your life more difficult but rather to accommodate everyone's needs in a compact time interval.

Please let me know if you require more information. I hope what we're requesting will be possible.

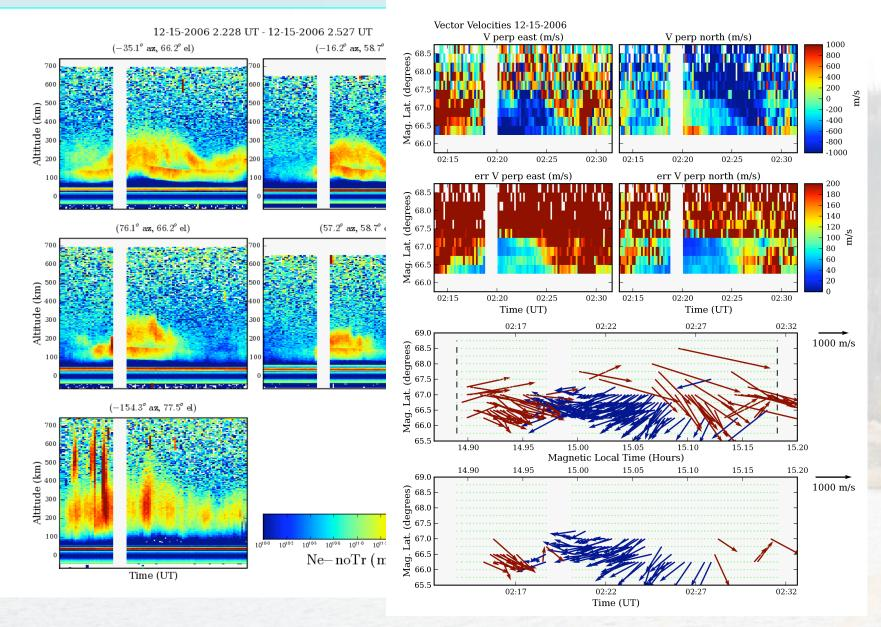
Thanks for your consideration, Person2

#### E-fields with AMISR



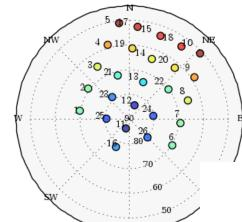
480 μs pulses (72 km)7 positions (one up B)Pre-integration ~11 s

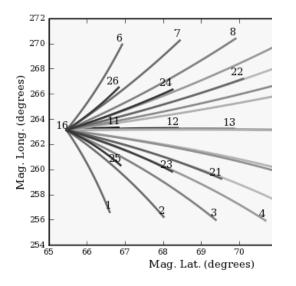
#### **Standard Parameters and resolved velocities**



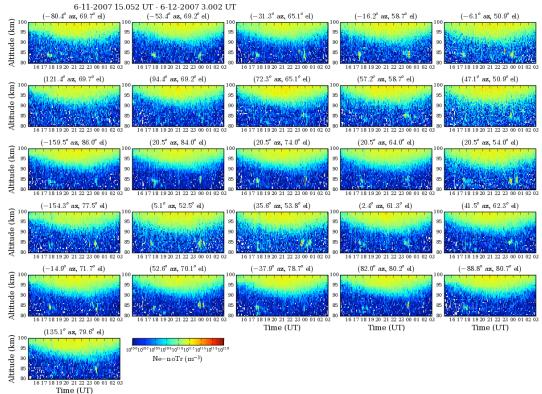
# Imaging - PMSE?

# MINING BURNING

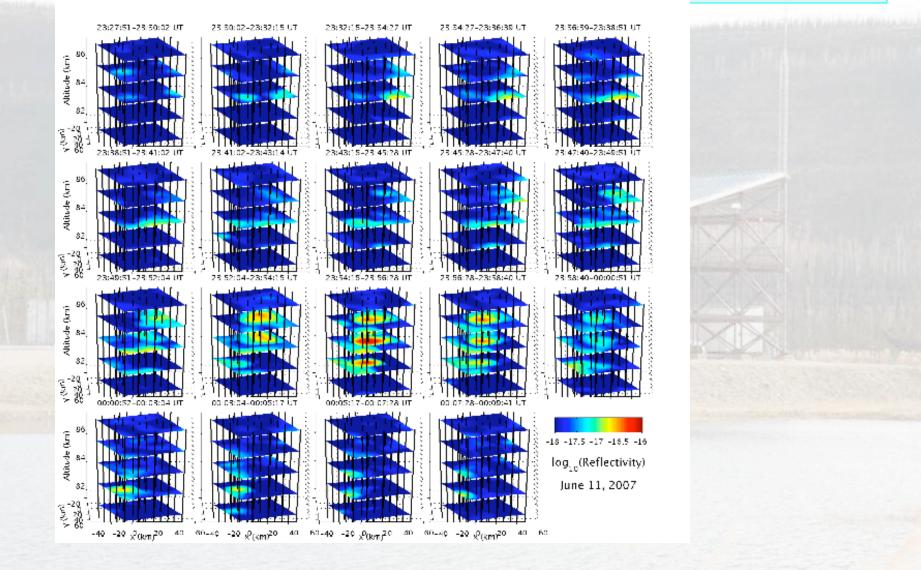




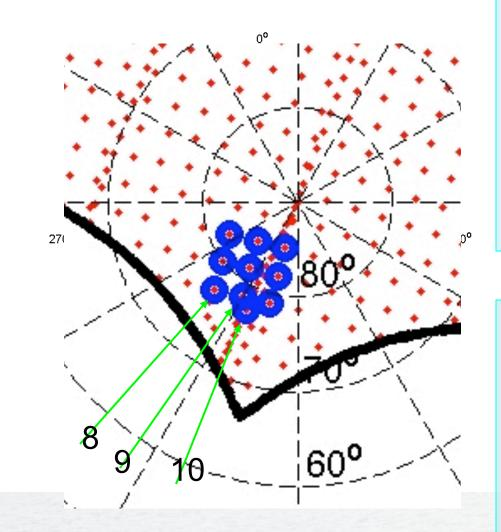
#### ospheric Summer Echoes)



## Imaging PMSE over Poker Flat



#### Small scale studies/aspect sensitivity



- •9 positions in 3 degree grid
- •10th position up B
- •480 μs pulses (72 km range)
- Raw voltage sampling
- •Plasma line data

We cycle through the 10 pulses in a fixed order

•7.5 ms between pulses

•75 ms between pulses in same direction

## Word of warning!

As all other things in life - designing PFISR experiments is a game of tradeoffs....

 Please consider the tradeoff b/w time resolution and # of look directions!

## Remember:

- The request for radar time should contain:
  - Science goals
  - Desired time slot
  - Number of Beams
  - Beam Positions
  - Desired Data Product (density, temperature, velocity etc)
  - Submit to:

aig Heinselman

michael.nicolls@sri.com anja.stromme@sri.com