# A blackbox view of incoherent scatter radar

Bill Rideout MIT Haystack Observatory brideout@haystack.mit.edu

> ISR school July 2014



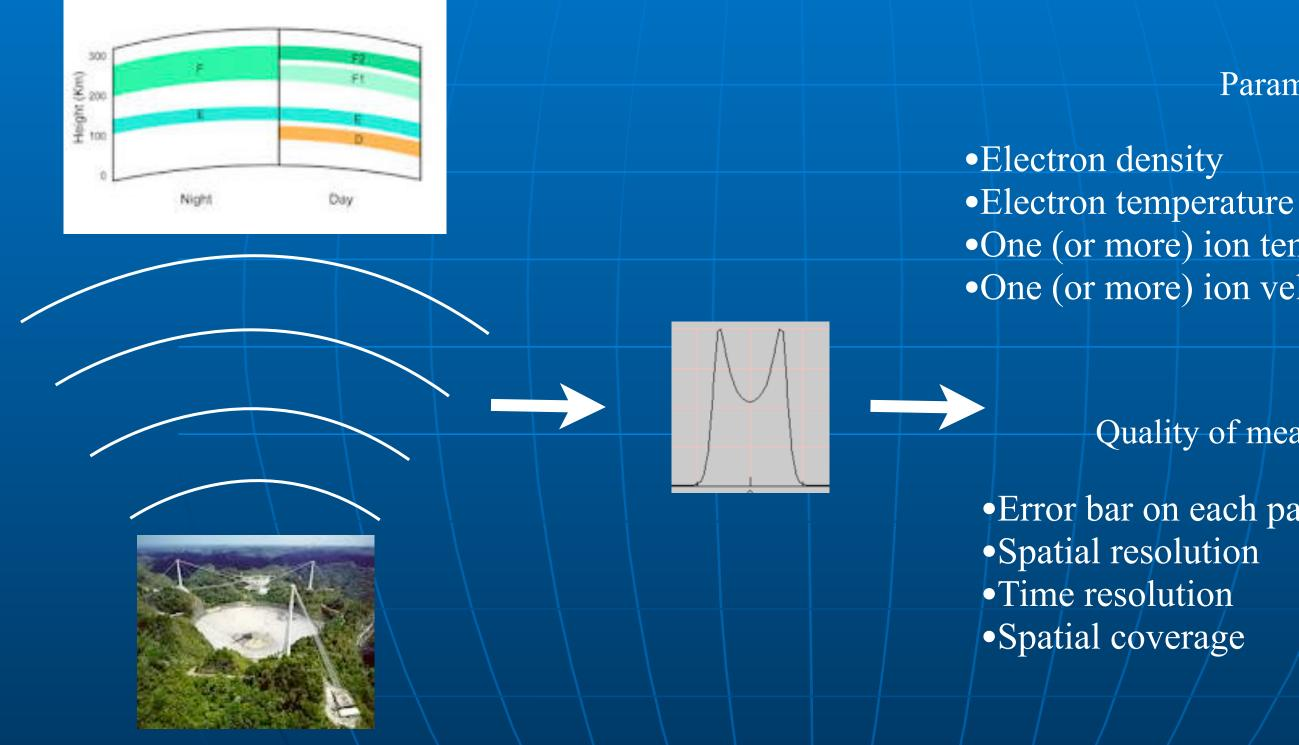
# Arecibo Observatory

### Treat ISR as a blackbox

What are the science outputs?
What knobs can you turn at the input?
For an existing ISR
If you got to build a new ISR
Try it yourself with two on-line tools
Existing and new ISR simulators



### Blackbox ISR Outputs



### Parameters

•One (or more) ion temperatures •One (or more) ion velocities

Quality of measurement

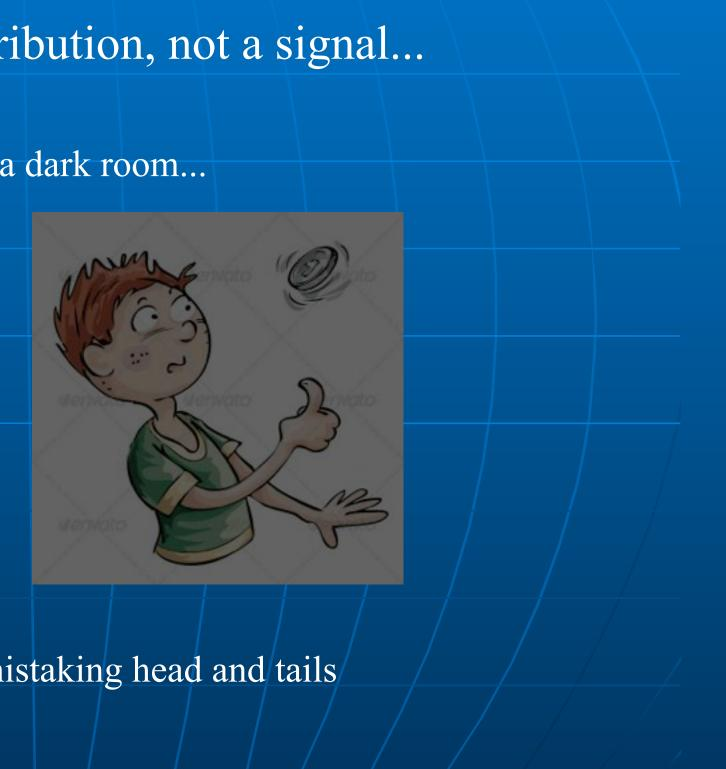
•Error bar on each parameter

### Nature of ISR measurements

is a probability distribution, not a signal...

### Imaging trying to determine if a coin is fair in a dark room...





Both the number of tries and the chance of mistaking head and tails needs to be taken into account...

### Nature of ISR measurements

and

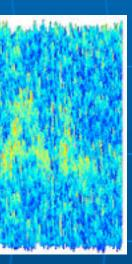
What determines the error bar on a measurement?

The number of measurements

•Flipping a coin in a bright room only one time tells you little (good S/N - small count) •Flipping a coin a million times in a completely dark room tells you little (poor S/N, large count)



### The measurement S/N



### ISR blackbox inputs What can an ISR user typically control with an existing ISR?




Pointing direction pattern



Radar mode (pulse length and coding, interpulse period)







Integration period (sets count statistics)

> Time of year and solar activity during measurement


## Pointing direction (monostatic)



Single direction gives best time resolution



Multiple directions in local area gives vector velocities



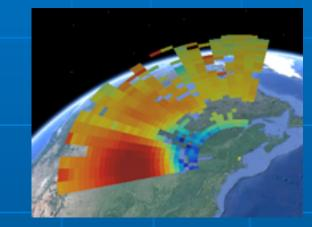
Measurements can be combined into scans

> Tradeoff: number of pointing directions versus time resolution



## Integration period

For dish antenna with multiple positions, integration periods must be selected beforehand.

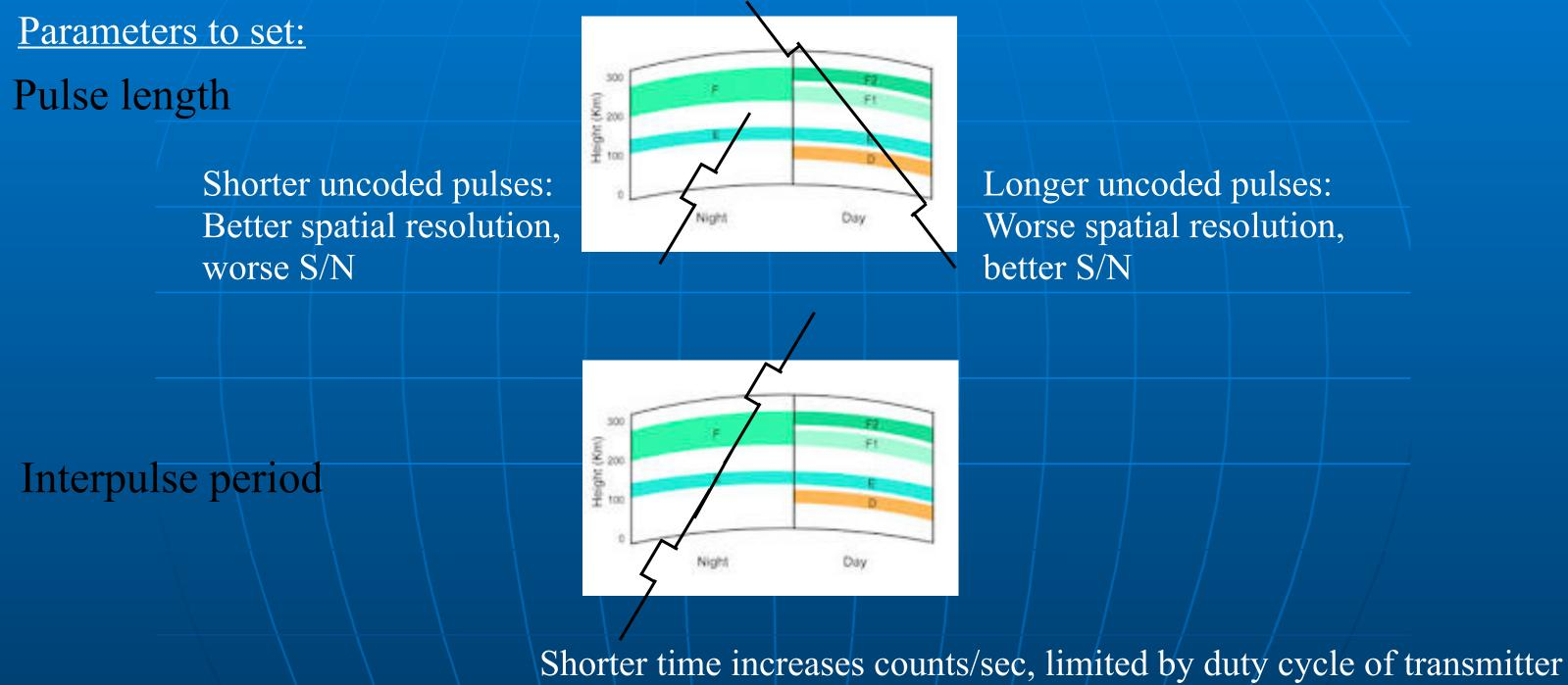


For phased array antenna or single position dish antenna, can be chosen after the experiment is run.





## ISR modes - single pulse




Sunday, July 20, 14

### Longer uncoded pulses: Worse spatial resolution,

and need to have previous pulse not returning signal

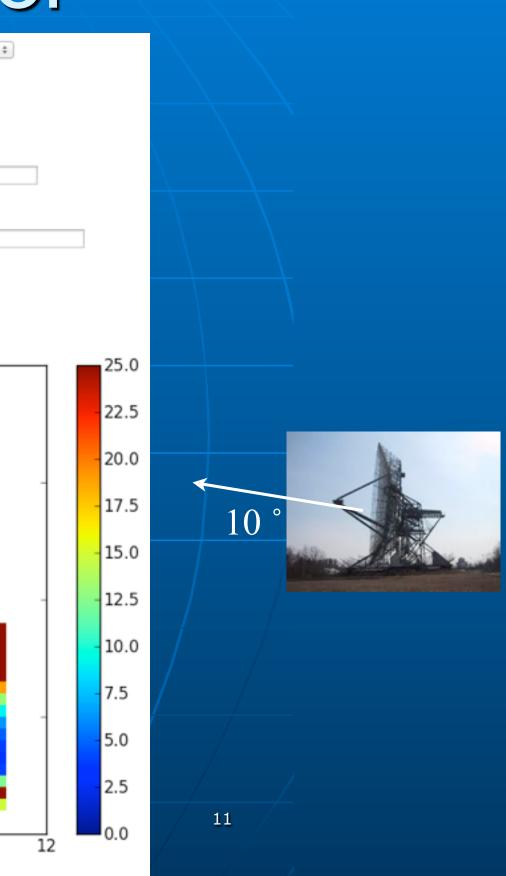
### Coded pulses - alternating code and barker code Alternating code - a combined series of phase coded pulses Spatial resolution set by baud length, not pulse length S/N set by pulse length (but not quite as good as single-pulse) **Barker code** - a coded pulse that typically only returns electron density Spatial resolution set by baud length, Ş not pulse length Traditionally shorter baud Fewer pulses than AC, but no spectrum

Sunday, July 20, 14



# Existing ISR simulator

### Choose ISR Radar: millstone\_misa Choose mode: sp\_960 \$ http://tinyurl/2014ISR -> Choose UT start date and time: Month (1-12): 1 = Day (1-31): 1 + ISR simulator link Choose UT start hour (0-23): 0 : Set number of hours to run: 12 Elevation (0-90): 10 Set number of seconds to integrate: 30 Calculate ISR performance Ionosphere generated by IRI model (quiet day) Error percentage for ISR ACF 2000 Alt limited by IPP 1500 Full code available Altitude in km 0001 (~650 lines of python) Radar: millstone misa Mode: sp 960 All equations to be covered in 500 Start month=1, day=1, hour=0 Int secs=30, el=10.0 rest of this course duty cycle: 0.056, num pulses: 1764 4 8 10 6 Hours since UT month=1, day=1, hour=0



### ISR blackbox inputs for a new radar

What design decisions affect a new monostatic ISR?

Radar frequency
Aperture (m^2)
Peak power
Location
Steering method and range

http://tinyurl/2014ISR -> ISR simulator link

## ISR blackbox - group exercise

Break into groups - Do exercises



http://tinyurl/2014ISR -> ISR simulator link